



Service Tips

Wire Kit UTY-XWZX




Applicable Models	
9RL, 12RL	Note: Requires Interface Kit UTY-XCBXE
9RLS, 12RLS	
24CL, 24RLXQ, 30CLX, 30RLXQ, 36CLX	
ALILIARMI ALILI12RMI ALILI18RMI	

Example of on/off Card Key Switch Installation





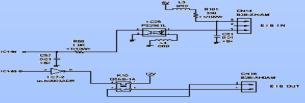


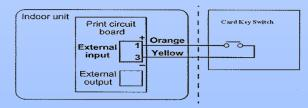


NOTE: Fig. 3 is for illustration purposes only.

Actual connection consist of 24V transformer on
the input array of the switch.

Schematic Diagram





*Read all instructions carefully prior to installation.